# XJTAG Product List · Software

Professional JTAG Boundary Scan Tools for the whole product lifecycle IEEE 1149.X



### **Development Systems**

Test Development and Graphical Board Debug

The **XJTAG Development System** contains the full suite of boundary scan applications – XJDeveloper, XJInvestigator, XJRunner and XJAnalyser.

The **XJTAG Professional Development System** has all these software applications plus an XJIO board. This allows you to improve coverage by testing all the way through the connectors on your board.



### **XJDeveloper**

Test and Programming Development & Debug Environment

XJDeveloper's intuitive IDE makes it quick and easy to set up your tests for a circuit board.

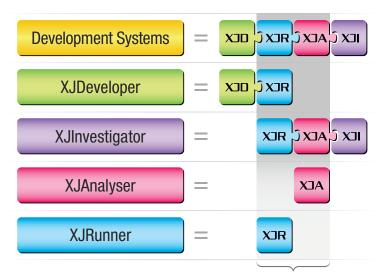
An automatically generated connection test will check for short circuit faults between accessible nets, stuck-at faults, pull resistor faults and some open circuit faults.

You can add further test coverage by using the built-in library of test models to interact with non-JTAG devices such as Flash, RAM, Ethernet, A/D, Logic, I<sup>2</sup>C, SPI, PCI, etc.

Tests can be set up as soon as board design is complete, and a test coverage report produced. This process highlights certain design issues when they are still easily fixed, before building prototypes.

The integrated XJRunner allows you to run the full test system during board bring-up. A standalone XJRunner license is included so you can test deployment before sending to production.

### Select your XJTAG software package



Standalone versions of XJRunner and/or XJAnalyser are also included with your integrated environment's license for the same price

#### XJDemo & Tutorials



The XJDemo board and interactive tutorials guide you through developing your first test system with XJTAG.

#### Integration



You can integrate XJTAG with ATEs, test executives such as NI LabVIEW™, NI LabWindows™ or custom applications written in Visual Basic and C#.

### Customisation/Consultancy



XJTAG can produce full turnkey test systems or individual models to meet your test and programming requirements.

### JTAG Chain Debugger



JTAG Chain Debugger helps you troubleshoot a faulty JTAG chain. Check the integrity of JTAG signals, calculate maximum JTAG clock speed.

#### **X**.JFlash



Using the optional XJFlash module you can improve flash programming speeds up to 50-fold with certain flash/FPGA configurations.

### Support & Maintenance



You get technical support via email, phone and web meetings, bug-fixes and product/XJEase Library updates. First year included, then optional renewal, contact your local distributor for details.

## ΧJI

### **XJInvestigator**

Manufacturing Repair/Rework Station

Much more than a production line test tool, XJInvestigator is a repair focused, integrated test and debug environment for fault analysis, helping you efficiently recover your failing boards.

XJInvestigator has all of the features of XJRunner and XJAnalyser plus extra debug features from XJDeveloper (see the XJInvestigator product sheet for more details).

## XJA

### **XJAnalyser**

Prototype Board Bring-up & Real-time Graphical Board Debug

Using the graphical interface you can interact with devices in your JTAG chain to debug your boards. You simply click on a pin to control its state – no code required.



### **XJRunner**

Run-time Manufacturing Test & Programming Environment

XJRunner allows you to execute XJDeveloper tests. It provides high precision fault information, including integrated Layout and Schematic Viewers, to help you with easy fault-finding.


Privilege levels ensure that users see a suitable interface, and can prevent tests being skipped. Log files are produced for audit/QA purposes.

You can use XJRunner for parallel testing and programming using auxiliary controllers or an XJQuad.

## XJTAG Product List · Hardware

### Select your hardware features

								/		/	. /	. /	. /	. /	, , , , , , , , , , , , , , , , , , ,	ion	/	. /	/.	//
Select your hardware features							65/	ments	6/	nts/	ntrolle	roller		malie	arninat	ntroi		est st	to M	11/
Select your hardware features  XJTAG is easy to use on multiple machines. Licenses are not locked to a PC; they can be stored in the hardware interface or taken from a network license server, while any of these portable hardware options allow you to connect your computer with your circuit.  Select your hardware features  XJTAG is easy to use on multiple machines. Licenses are not locked to a PC; they can be stored in the hardware interface or taken from a network license server, while any of these portable hardware options allow you to connect your computer with your circuit.											SCOPE Jun Anal Javetor	ing Pro								
JTAG Controllers		Connection																		
XJLink2	Benchtop development and test	USB	✓	✓	<b>√</b>	✓	1	4	✓	✓	✓	<b>√</b>	✓	<b>√</b>	166					
XJQuad	Production	USB	<b>√</b>	✓	<b>√</b>	<b>√</b>	4	4	✓	✓	✓	<b>√</b>	<b>√</b>	<b>√</b>	166					
PXI-XJLink2	LabVIEW integration	PXI	✓	✓	<b>√</b>	✓	1	4	✓	✓	✓	<b>√</b>		<b>√</b>	166					
XJLink2-3030	High volume / test integration	SPEA 3030	<b>√</b>	✓	<b>√</b>	✓	1	4	✓	✓	✓	<b>√</b>			166					
XJLink2-3070	High volume / test integration	Keysight i3070	<b>√</b>	<b>√</b>	<b>√</b>	<b>√</b>	1	4	<b>√</b>	<b>√</b>	<b>√</b>	<b>√</b>			166					
XJLink2-CFM	High volume / test integration	Teradyne TestStation	<b>✓</b>	<b>√</b>	<b>✓</b>	<b>✓</b>	1	4	<b>√</b>	<b>√</b>	<b>√</b>	<b>√</b>			166					
Expert ADF-2	Legacy project support	USB	<b>✓</b>	✓	<b>✓</b>	✓	1	4	<b>√</b>	✓	✓	<b>✓</b>			166	<b>√</b>	<b>√</b>	<b>✓</b>	<b>✓</b>	
XJLink	Legacy project support	USB					1	1			✓				50					



#### XJLink2

XJLink2 is an enhanced portable JTAG controller using USB 2.0. The small, lightweight design means an XJLink2 can easily be taken to the Unit Under Test (UUT), while a number of advanced features make it easy to connect to a wide range of circuit boards.

### XJQuad

XJQuad is a 4-port version of the XJLink2 USB-to-JTAG controller. It can be used for testing 4 boards simultaneously or independently.

#### PXI-XJLink2

PXI-XJLink2 allows you to easily use XJTAG in PXI-based test systems. A full set of integration interfaces and examples are installed with XJTAG to allow easy integration into test executives such as LabVIEW™ and LabWindows™ or bespoke .NET applications.

### XJLink2-3030

The XJLink2-3030, approved by SPEA, provides convenient, integrated access to XJTAG's powerful boundary scan test and programming tools from SPEA 3030™ ICT bed-of-nails board testers.

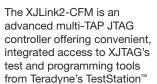
It fits into one slot on the SPEA 3030 XJLink2 Carrier Board and is fully integrated into the SPEA Leonardo environment.

### XJLink2-3070

The XJLink2-3070, approved by Keysight Technologies, provides convenient, integrated access to XJTAG's powerful boundary scan test and programming tools from Keysight (Agilent) i3070™ ICT machines.

It fits into one slot on the Keysight (Agilent) i3070 utility card and is fully integrated into the BTBasic environment.

#### XJLink2-CFM



The controller fits into one slot on the Teradyne Multi-Function Application Board.

In-Circuit Test Systems.

#### **Expansion Hardware** Order code XJIO Board 208 I/O, 8 A/D, 8 D/A, RS232/UART, buttons, LEDs XJTAG-IOC-0012 XJIO-PCI Board Legacy project support: 96 I/O, 8 A/D, 8 D/A, RS232/UART, 3.3 V PCI 64 bit connector XJTAG-IOP-0011





#### **Embedded Systems Solutions Pvt Ltd.**

No 37, Embedded Home, 36th Cross, 2nd Block, Raiaiinagar, Bangalore, Karnataka - 560010, India Tel: +91 80 2357 7924 sales@embeddedindia.com